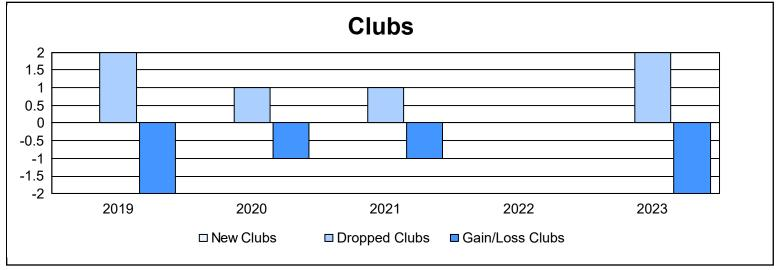
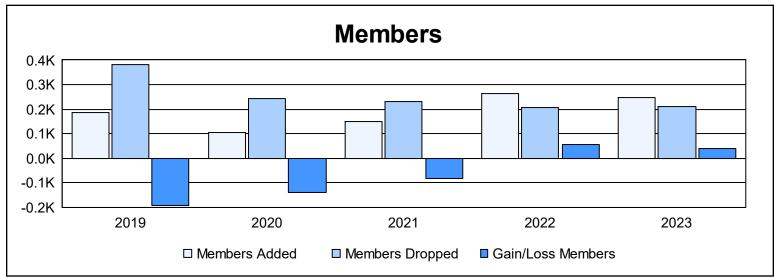
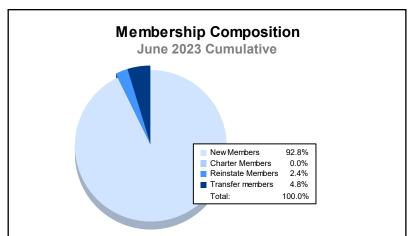
District 43 K

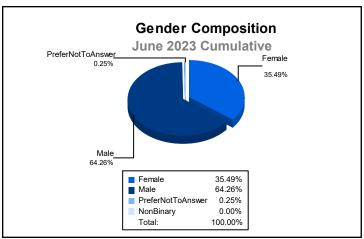
As of June 2023 Cumulative

Year	Clubs	Dropped Clubs	Gain/ Loss Clubs	New Members	Charter Members	Reinstate Members	Transfer Members	Total Member Added	Total Members Dropped	Gain/ Loss Members
2018-2019	0	2	-2	179	0	1	8	188	382	-194
2019-2020	0	1	-1	91	1	8	3	103	243	-140
2020-2021	0	1	-1	134	0	10	5	149	232	-83
2021-2022	0	0	0	238	3	16	7	264	208	56
2022-2023	0	2	-2	231	0	6	12	249	209	40
Average	0	1	-1	175	1	8	7	191	255	-64









MBR0065 Page 2 of 2 3/6/2024 2:34:07PM